

### Ecological Organic Standard for Ghana



#### HOW DO I BECOME A CERTIFIED FARMER



## **1** What do I need to know about Individual Farm certication?

A farm can be certified according to the Ecological Organic Standard of Ghana (EOSG). This happens when the individual farmer provides evidence that his or her production system meets the requirements of the standard.

Why is it necessary?



To enable market access within Ghana



To demonstrate that the production system is environmentally friendly



To assure consumers that

the product is organic and

To demonstrate that there are fair working & living ly conditions on the farm

traceable

# 2 Who can be certified as an Individual Farmer?

It is the farm operator not the farmer which is certified. This farm operation should be under one management either in one or multiple locations.

For example;



A farmer with one plot and one or many enterprises A farmer with many plots and many enterprises

Certification will cover;


- All production area including fallow and grazing areas.
- Materials used in production (their quantities and sources)
- All post harvest handling activities like cleaning, packaging
- Stores for produce and inputs
- Tools and equipment used.

More information regarding these requirements, check other EOSG brochures.

# **3** Who can be certified as a group of farmers?

It is the farm operation of the individuals in the group that is been certified not the farmer. The farm operation can be under individual management at different locations or at one location, or under a joint location.

Management in one location;



A group with joint management at one location

A group wth individual management at different locations

A group with individual mangement at one location

#### 4 How do I get certified?

Farmers meeting the mentioned requirements can seek certification through the following steps; In the First Year:





Step 1: Read the standard and other general information on certification.

Step 2: Make inquiries from PGS Ghana and obtain relevant information on standards, application process, certification cost, and procedures.






with PGS Ghana when

Step 3: Fill in and submit the application, pay application cost, inspection/per review fee.



Step 5: Discuss the inspection report with the inspectors. Read the report carefully and check for any errors and misunderstandings. Fulfil any pre-conditions needed for the certification.





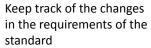
Step 6: Certification decison. PGS Ghana will communicate the outcomes of the inspection and the certification decision.

#### 5 How do I maintain my certification?

Your farm will be inspected every year to check that all the requirements are implemented and all the conditions communicated by PGS are fulfilled.

Therefore, you should continously;






Keep all documentation up-to-date



Acquire more knowledge in organic production process and requirements



Protect the organic farm and products from contamination

These are basic guidelines regarding Certification of Individuals farms.

For more information contact the following address below;



PGS Ghana Tel: +233 (0)26 904 8634 Email: coordinator@pgs-ghana.bio Website: www.pgs-ghana.bio

This material is produced with funding from;



Funded by;



Ministry of Foreign Affairs of the Netherlands